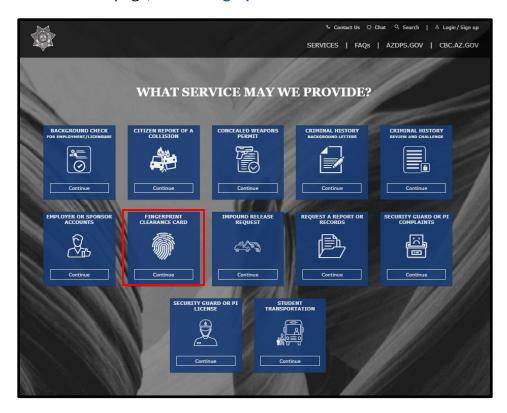
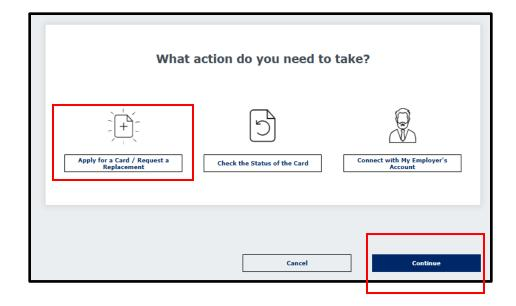
Can I apply for a card without a PSP account?

1. On the PSP home page, select Fingerprint Clearance Card



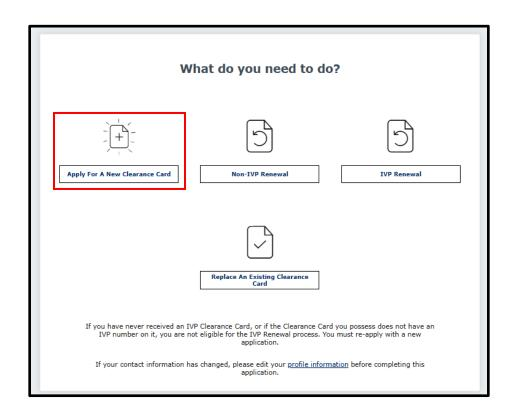
2. Select Apply for a Card/Request a Replacement and then Continue



3. Select Continue as Guest

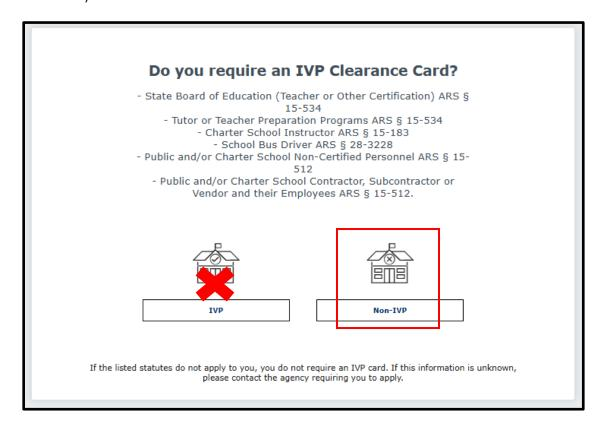


4. Select Apply for a New Clearance Card

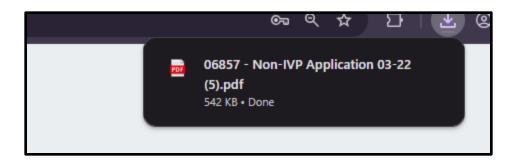


5. Select Non-IVP

* Although IVP is shown as a card type here, you CANNOT obtain the IVP form online, this button will re-route you to sign in. You must apply online for an IVP with a PSP account, call the **Clearance Card Section** (602-223-2279) to request a paper IVP application by mail, or come to the **DPS office** (2222 W Encanto Blvd. Phoenix, AZ 85009) to pick up an IVP application (You cannot get printed here or drop the IVP form back off here, you must pick up the application, take it to get printed, and mail it back)



6. Selecting Non-IVP will download the paper application for you to print and fill out



- **7.** Read the instructions on the first page of the application and ensure that you fill the application out completely. To return your paper application for processing, you have the following options:
 - 1. Bring the completed application and your fingerprints to the DPS office at:

2222 W Encanto Blvd. Phoenix, AZ 85009

- The fingerprints must be completed, you cannot obtain them here
- You can bring your payment in the form of cashier's check, money order, or business check (no personal checks or cash) **OR** you can pay with credit card (American Express not accepted)
- 2. Mail the completed application, completed fingerprints, and payment back to:

AZDPS Clearance Card Section P.O. Box 18390 Phoenix, AZ 85005

- When mailing applications back, the payment MUST be cashier's check, money order, or business check